

## **COVID-19 Update**

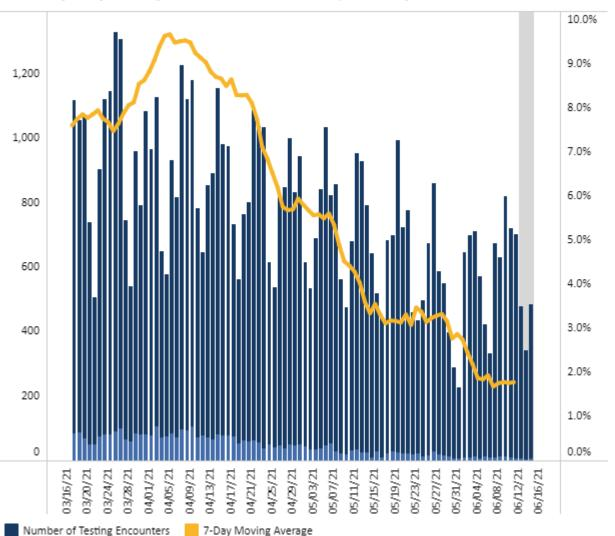
Brian Misner
Emergency Management Coordinator

June 15, 2021

## Number of Positive Tests vs. Tests Conducted – Cumulative – Last 90 Days



Number of Testing Encounters, Number of Positive Testing Encounters, and Percent Positivity\*\* by Lab Report Date - Prince William, PCR Only



Percent Positivity, 7-Day Moving Average

Positive Testing Encounters

Number of Testing Encounters

1.8% *(6/11)* 

## COVID-19 Cases in PWC – Last 90 Days



Number of New Cases Reported^

17

7-Day Average Number of Daily New Cases Reported

14

7-Day Average Number of New Daily Cases Reported, Rate per 100,000 Population

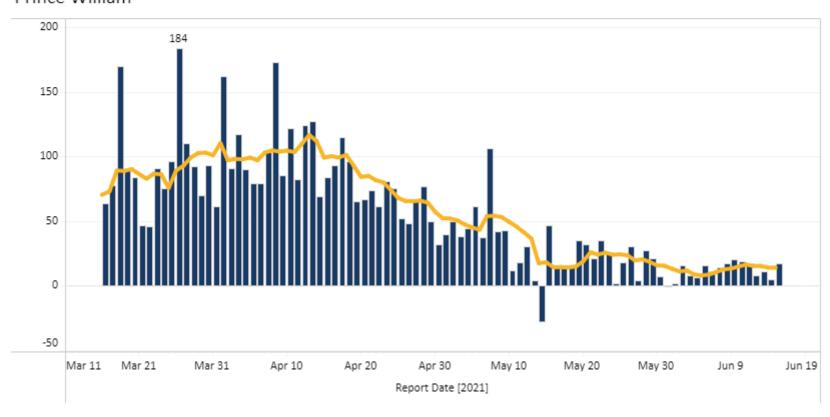
3.0

Total Number of New Cases per 100,000 Population within last 14 days

39.53

Report Date Daily Cases Counts for past 90 Days Prince William Select Date Range (Affects Bar Chart)





## COVID-19 Hospitalizations in PWC – Last 90 Days



Number of New Hospitalizations Reported^ 7-Day Average Number of Daily New Hospitalizations Reported 7-Day Average Number of New Daily Hospitalizations Reported, Rate per 100,000 Population

2

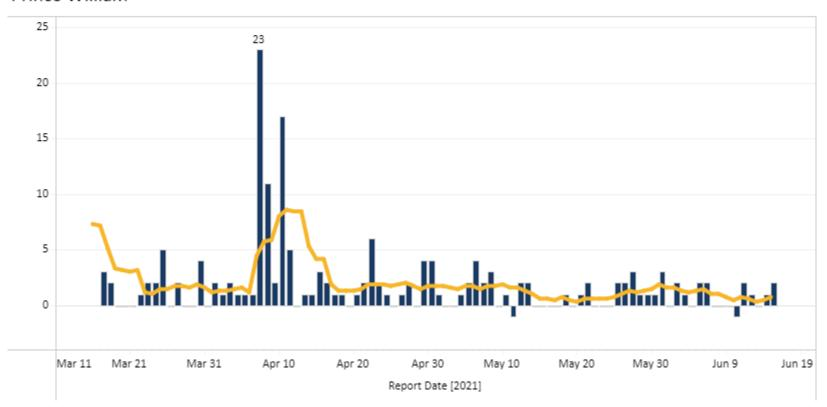
1

0.2

Report Date Daily Hospitalizations Counts for past 90 Days Prince William

Select Date Range (Affects Bar Chart)





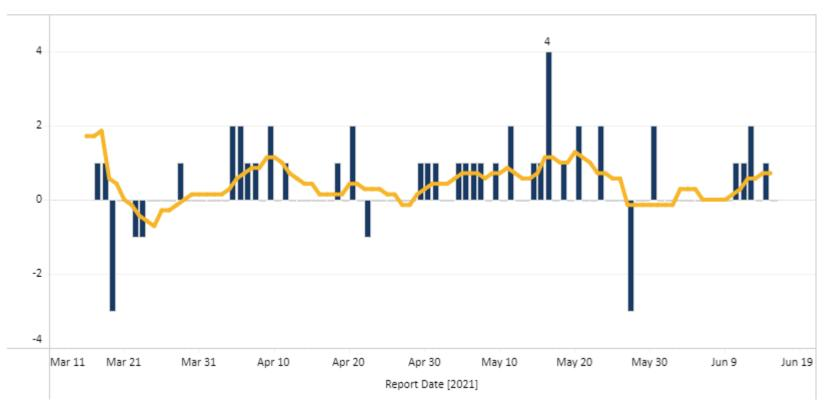
## COVID-19 Deaths in PWC – Last 90 Days





Report Date Daily Deaths Counts for past 90 Days Prince William Select Date Range (Affects Bar Chart)





## **COVID-19 Testing Update**



- May 28<sup>th</sup> Last day for County-sponsored testing.
- Visit <a href="https://www.vdh.virginia.gov/coronavirus/covid-19-testing-sites/">https://www.vdh.virginia.gov/coronavirus/covid-19-testing-sites/</a> to locate test sites
- George Mason University MAP Clinic offers COVID-19 testing from 9 a.m. to 12 p.m. on Tuesdays and Thursdays for the uninsured and underinsured.
  - 703-993-5880
  - 99 Tremont St, Manassas Park, VA 20111

# Statewide Vaccine Dashboard By Locality of Residence



### Total Doses Administered - 8,629,238

People Vaccinated with at Least One Dose\*

4,856,722

% of the Population Vaccinated with at Least One Dose

56.9%

People Fully Vaccinated^

4,062,990

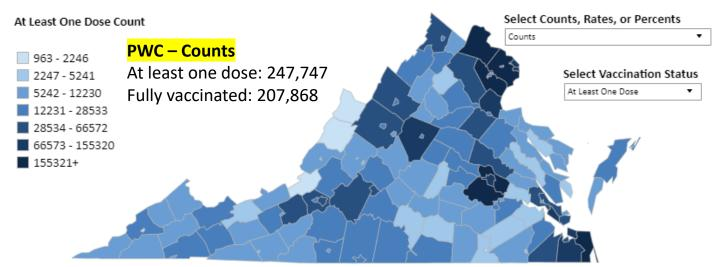
% of the Population Fully Vaccinated

47.6%

% of the Adult (18+) Population Vaccinated with at Least One Dose 69.0%

% of the Adult (18+)
Population Fully Vaccinated
58.8%

#### People Vaccinated by Locality of Residence and Vaccination Status



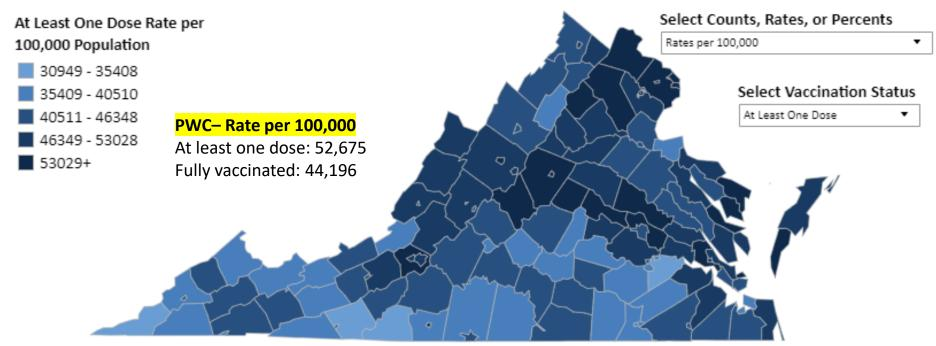
<sup>\*</sup> People vaccinated with one dose of a two-dose vaccine and one dose of a single dose vaccine, including doses administered through the Federal CDC Pharmacy Partnership. Doses on the Federal Doses Administered dashboard are included.

<sup>^</sup> People vaccinated with two doses of a two-dose vaccine and one dose of a single dose vaccine, including doses administered through the Federal CDC Pharmacy Partnership. Doses on the Federal Doses Administered dashboard are included.

## Statewide Vaccine Dashboard By Locality of Residence – Rates per 100,000 Prince William COUNTY



#### People Vaccinated by Locality of Residence and Vaccination Status - Rate per 100,000 Population

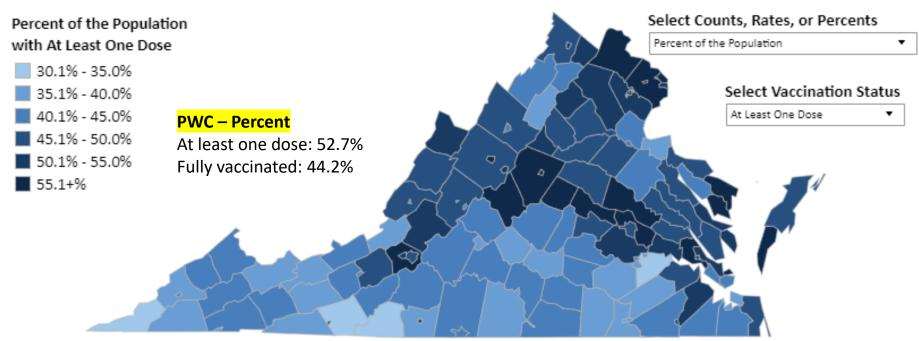


People Not Mapped: 1,055,384

## Statewide Vaccine Dashboard By <u>Locality of</u> <u>Residence</u> – Percent of the Population



#### People Vaccinated by Locality of Residence and Vaccination Status - Percent of the Population

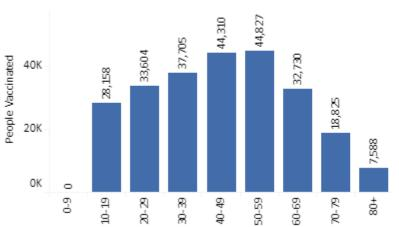


People Not Mapped: 1,055,384

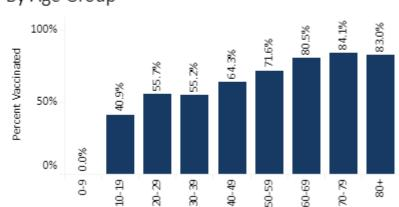
# PWHD Vaccine Demographics – Age and Sex





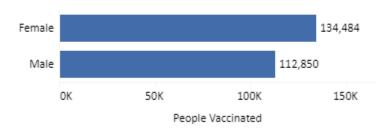


Percent of the Population Vaccinated with At Least One Dose By Age Group

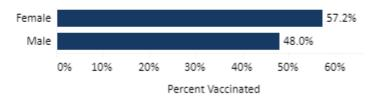


Not Reported: 0

#### Vaccination Count By Sex



Percent of the Population Vaccinated with At Least One Dose By Sex



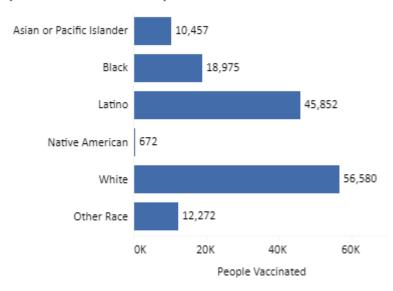
Not Reported: 413

## **PWHD Vaccine Count by Race**



#### June 2, 2021

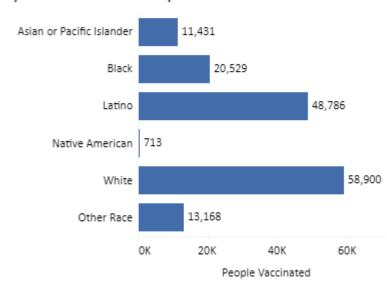
### Vaccination Count By Race and Ethnicity



Not Reported: 93,657

#### June 15, 2021

### Vaccination Count By Race and Ethnicity



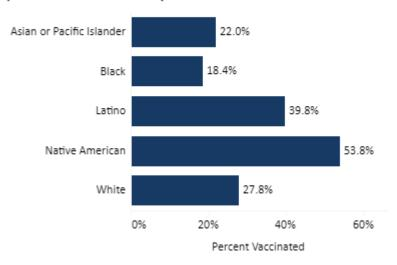
Not Reported: 94,220

# PWHD Vaccine Rate per 100,000 by Race & Ethnicity



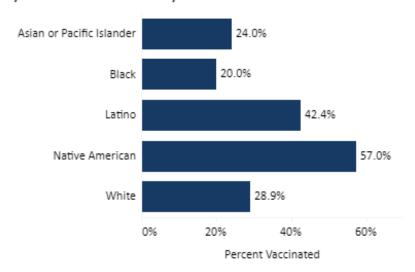
#### June 2, 2021

Percent of the Population Vaccinated with At Least One Dose By Race and Ethnicity\*



#### June 15, 2021

Percent of the Population Vaccinated with At Least One Dose By Race and Ethnicity\*



### **Vaccine Appointment Updates**

- Text your zip code to "GETVAX" (438829)
  - System will reply with contact/registration info for the vaccine clinics near you.
  - Offers free rideshare assistance from Uber and Lyft if needed.
- <u>Vaccinate.virginia.gov</u> directs to VASE+ to search for appointments at VDH-run clinics, including the CVC.
- <u>Vaccines.gov</u> has links to appointments for other healthcare and pharmacy providers.
  - Anyone can go to any VDH-operated clinic to receive their 2nd dose regardless of where they got their first dose.
  - You must receive the same vaccine for both doses; Pfizer and Moderna are NOT interchangeable.
- 877-VAX-IN-VA is still available from 8 a.m. to 6 p.m. Monday-Saturday.

## Vaccine Availability and Initiatives

- Community Vaccination Center Gander Mountain
  - Last day of operations is June 25<sup>th</sup>
- PWHD Manassas Mall Clinic Updates
  - Now providing Pfizer two days a week; Moderna offered three days a week
    - Appointment will note which vaccine is being offered.
- Homebound vaccinations continue:
  - Both Pfizer and Moderna available for homebound use.
  - Email: PWHDEPR@vdh.virginia.gov
  - Phone: 1-877-VAX-IN-VA
  - For each person, provide: name, DOB, address, vaccine preference, email and any comments.
  - PWHD considers homebound patients to be those that cannot leave the house for a healthcare related encounter without assistance of 2 or more people.
    - For example, if one caregiver could handle getting the individual to a doctor's appointment, we would NOT consider that person "homebound".
    - The need for help with transportation also does not make someone homebound.

# **Community Health Equity Vaccine Clinics and Outreach Events**



#### This week's events include:

	Booth	Canvas	Clinic
Date and Day	(Location and Hours)	(Location and Hours)	(Location and Hours)
Monday		Harris Pavilion	NVCC 2 <sup>nd</sup> Pfizer
6/14/21		0800-0900 Manassas	1500-1900 Manassas
Tuesday	Harris Pavilion		Graham Park Middle
6/15/21	0900-1000 Manassas		School 2 <sup>nd</sup> Moderna
			1700-2000 Dumfries
Wednesday	Harris Pavilion		
6/16/21	0900-1000 Manassas		
Thursday			
6/17/21			
Friday			
6/18/21			
Saturday			Harris Pavilion J&J
6/18/21			1300-1600 Manassas
Sunday			
6/20/21			

### **VA State Declaration of Emergency**

- Governor Northam will not renew the COVID-19related state of emergency when it expires June 30<sup>th</sup>.
- All remaining public health restrictions will end, however, those who wish to wear masks, or aren't vaccinated, are encouraged to continue.
- PWC Local Declaration of Emergency will remain in effect until further notice due to ongoing County and PWHD response and recovery needs.

## Questions

